



## **GENERATING SET GE 11000 HBS**

The images are for reference



POWER RATINGS			
* Stand-By single-phase power (LTP)	11 kVA (9.9 kW) / 230 V / 47.8 A		
* PRP single-phase power	10 kVA (9 kW)/ 230 V / 43.5 A		
Frequency	50 Hz		
Cos φ	0.9		

<sup>\*</sup> Output powers according to ISO 8528-1

#### **FEATURES**

- Engine shut down for low oil level (oil alert)
- The recessed control panel protect sockets
- Suitable for electronic equipments
- · A tubular steel frame provides protection for the complete machine









air cooled

petrol

singl-phase

electric sta

#### **DEFINITION**

Valid declared powers up to the followings environmental conditions: temperature 25°C, altitude 100 meters above sea level)

LTP power: stand-by power: Maximum available power for use with variable loads for a yearly number of hours limited at 500 h. No overload is admitted.

**PRP power:** continue power with variable loads. Maximum power for use with variable loads for a yearly illimited nubers of hours.

 ${\bf COP}$  power: continuous power with constant load. Maximum power for use with constant loads for a yearly unlimited numbers of hours.

## ENGINE 3000 RPM

4 STROKE (	DHV, NATURAL ASPIRATED
Model	Honda GX 630
Stand-By net power	14.5 kW (19.7 HP)
PRP net power	10.5 kW (14.3 HP)
COP net power	1
Cylinders / Displacement	2/ 688 cm <sup>3</sup>
Bore / Stroke	78 / 72 (mm)
Compression ratio	9.3 : 1
BMEP (Brake Mean Effective Pressure : LTP - PRP)	/
Speed governor type	Mechanical
FUEL CONSUMPTION	
110 % (Stand-by power)	6.25 lt./h
100 % to PRP	5.25 lt./h
75 % to PRP	3.9 lt./h
50 % to PRP	2.6 lt./h
COOLING SYSTEM	Aria
Total system cap only engine	/
Fan air flow	/
LUBRICATION SYSTEM	
Total oil system capacity	/
Oil capacity in sump	1.9 lt.
Oil consumption at full load	/

EXHAUST SYSTEM	
Maximum exhaust gas flow	/
Max. exhaust gas temp.	/
Maximum back pressure	1
External diameter exhaust pipe	1
ELECTRICAL SYSTEM	12 Vdc
Starter motor power	/
Battery charging alternator cap.	20 A
Cold start	/
With cold start aid	/
AIR FILTER	Dry
Combustion air flow	1
HEAT REJECTED AT FULL LOAD	
To exhaust system	/
To water and oil	1
Radiated to room	/
To charge cooler	/



## **A**LTERNATOR

SYNCHRONOUS, SINGLE-	PHASE, SELF-EXCITED, SELF-REGULATED
Continuos power	10 kVA
Stand-by power	11 kVA
Three phase voltage	230 /115 Vac
Frequency	50 Hz
Cos φ	1
Model A.V.R.	HVR 11E
Voltage regulation acc.	± 1 %
Sustained short circuit current	≤ 2.5 ln
Transient dip (100% load)	< 15 %
Recovery time	/
Efficiency at 100% load	80 % (230V - Cos φ 1)
Insulation	Class H
Connection - Terminals	Serie - N°4
Electromagnetic compatibility (R.F.I. suppr.)	
Waveform distorsion - THD	< 5.5 %
Thelephone interference - THF	/

REACTANCES (10 KVA - 400 V)	
Direct axis synchronuos - Xd	/
Direct axis transient - X'd	/
Subdirect axis transient - X"d	/
Quadrature axis synchronuos - Xq	/
Quadr. axis subtransient - X"q	/
Negative sequence - X2	/
Zero sequence - X0	/
TIME CONSTANTS	
Transient - T'd	/
Subtransient - T"d	/
Open circuit - T'do	/
Armature - Ta	/
Short-circuit ratio Kcc	/
IP protection degree	IP 23
Cooling air flow	0.082 m³/sec
Coupling   Bearing	Direct J609b - N°1

## GENERAL SPECIFICATIONS

	Fuel tank capacity	18 lt.
	Running time (75% to PRP)	4.5 h
	Starter battery	12 Vdc -38Ah
	IP protection degree	IP 23

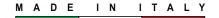
Acoustic power LwA (pressure LpA)	99 dB(A) (74 dB(A) @ 7m)	
Performance class (ISO 8528)	G2	

## CONTROL PANEL

- Starter key
- Oil alert alarm lamp (led)
- Hoursmeter
- Manual throttle
- Choke
- Digital multifunction meter: Voltmeter Frequencymeter Total Hoursmeter
   Partial Hoursmeter (resettable)
- Circuit breaker
- · Earth leakage circuit breaker
- · Thermal circuit breakers for 230V/16A
- CEE output sockets: 1x 230V 32A 2P+T CEE 1x 230V 16A 2P+T CEE 1x 230V 16A Schuko
- Earth terminal (PE)







# WEIGHT - DIMENSIONS AND ACCESSORIES

**JE 11000 HBS** 



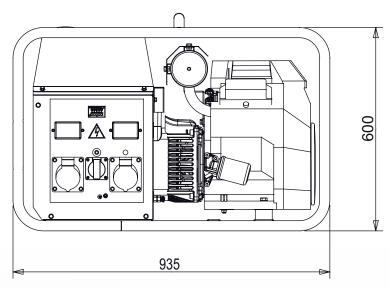
DRY WEIGHT MACHINE:

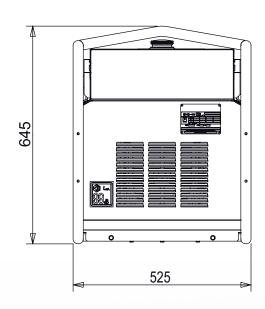
• 145 Kg

Generating set pictured may include optional accessories.



DIMENSIONS DRAW (mm)







OPTIONS ON REQUEST



**VERSIONS ON REQUEST** 



FACTORY INSTALLATION OPTIONS

- Trolley CTM 10
- Tank cap with lock

#### **GENERAL INFORMATION**

### COMPLIANCE GENERATING SETS WITH EC DIRECTIVES AND STANDARDS

2006/42 / EC (Machines Directive)

2014/35 / EU (Low Voltage Directive)

2014/30 / EU (EMC Directive)

2000/14 / EC (Directive Acoustic Emission for machines for use outdoors)

ISO 8528 (Reciprocating internal combustion engine driven alternating current generating sets )



ISO 9001:2015 - Cert. 0192

#### WARRANTY

All devices are covered by the manufacturer's warranty.

The company reserves the right to change this specification without notice. For further information please contact the sales department.

© MOSA - Viale Europa, 59 - 20090 Cusago (Milano) - Italy -phone +39-0290352.1 - fax + 39-0290390466 E-mail: info@mosa.it Web site: www.mosa.it

