



GENERATING SET GE SX-18000 KDT

The images are for reference



POWER RATINGS		
18 kVA (14.4 kW) / 400V/26A		
16.5 kVA (13.2 kW) /400V/23.8A		
9 kVA/kW /230V/39.1A		
50 Hz		
0.8		

^{*} Powers declared according to ISO 852

FEATURES

- Control panel with digital control unit
- Automatic voltage regulation "AVR"
- Four pole circuit breaker
- High sensitivity ELCB-GFI (Ground Fault Interruptor) 30mA
- Bunded base suitable to contain any liquids leakage from engine avoiding environmental pollution
- Central lifting eye
- The rounded edges of the canopy designed for rainwater drainage away
- Canopy with large opening to allow easy maintenance (replacement of air, oil, fuel filters)
- Central lifting eye
- Large fuel tank
- Fuel level sensor
- External plugs for oil and water drainage
- Emergency stop button
- Prepared for remote Start and Stop control
- Prepared for connection to PAC-I switching panel (ATS)
- Automatic version for emergency intervention in the event of a power failure
- Low noise level
- Meets EC/UE directives









water cooled

el three-

three-phase electric

DEFINITION

Valid declared powers up to the followings environmental conditions: temperature 25°C, altitude 100 meters above sea level)

LTP power: stand-by power: Maximum available power for use with variable loads for a yearly number of hours limited at 500 h. No overload is admitted.

PRP power: continue power with variable loads. Maximum power for use with variable loads for a yearly illimited nubers of hours.

COP power: continuous power with constant load. Maximum power for use with constant loads for a yearly unlimited numbers of hours.

ENGINE 3000 RPM

4 STROK	e, natural aspirated
Model	KOHLER KDW1003
Stand-By net power	17.15 kW (23.3 hp)
PRP net power	15.6 kW (21.2 hp)
COP net power	1
Cylinders / Displacement	3 / 1028 cm ³ (1,028 lt.)
Bore / Stroke	75 / 77.6 (mm)
Compression ratio	22.8 :1
BMEP (Brake Mean Effective Pressure : LTP - PRP)	/
Speed governor type	Mechanical
FUEL CONSUMPTION	
110 % (Stand-by power)	5.4 lt./h
100 % to PRP	4.9 lt./h
75 % to PRP	3.7 lt./h
50 % to PRP	2.7 lt./h
COOLING SYSTEM	
Total system cap only engine	1
Fan air flow	93 m³/min.
LUBRICATION SYSTEM	
Total oil system capacity	2.6 lt.
Oil capacity in sump	2.5 lt
Oil consumption at full load	/

EXHAUST SYSTEM	
Maximum exhaust gas flow	3.2 m³/mim.
Max. exhaust gas temp.	540 °C
Maximum back pressure	8000 kPa (0.08 bar)
External diameter exhaust pipe	/
ELECTRICAL SYSTEM	12 Vdc
Starter motor power	1.6 kW
Battery charging alternator cap.	40 A
Cold start	- 15 °C
With cold start aid	/
AIR FILTER	Dry
Combustion air flow	1.6 m³/min.
HEAT REJECTED AT FULL LOAD	
To exhaust system	/
To water and oil	1
Radiated to room	/
To charge cooler	





ALTERNATOR

SYNCHRONOUS, THREE-PHASE, SELF-EXCITED, SELF-REGULATED	
Continuos power	18 kVA
Stand-by power	19.5 kVA
Three phase voltage	380 ÷ 415 Vac
Frequency	50 Hz
Cos φ	0.8
Model A.V.R.	AVR960D
Voltage regulation acc.	± 1.5 %
Sustained short circuit current	≤ 3 In
Transient dip (100% load)	< 15 %
Recovery time	/
Efficiency at 100% load	/
Insulation	Class H
Connection - Terminals	Star - N°6
Electromagnetic compatibility (R.F.I. suppr.)	/
Waveform distorsion - THD	< 5 %
Thelephone interference - THF	1

REACTANCES (18 KVA - 400V)	
Direct axis synchronuos - Xd	/
Direct axis transient - X'd	/
Subdirect axis transient - X"d	/
Quadrature axis synchronuos - Xq	/
Quadr. axis subtransient - X"q	/
Negative sequence - X2	/
Zero sequence - X0	/
TIME CONSTANTS	
Transient - T'd	/
Subtransient - T"d	/
Open circuit - T'do	/
Armature - Ta	/
Short-circuit ratio Kcc	/
IP protection degree	IP 23
Cooling air flow	/
Coupling Bearing	Direct SAE 5 -7 ½ - N°1

GENERAL SPECIFICATIONS

Fuel tank capacity	38 lt.
Running time (75% to PRP)	10.5 h
Starter battery	12 Vdc -50Ah / 420A CCA(EN)
IP protection degree	IP 23

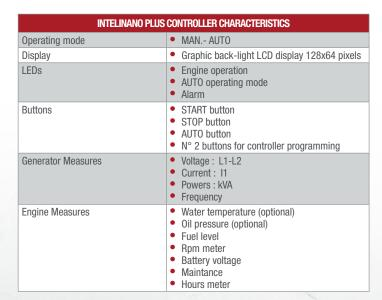
* Measured acoustic power LwA (pressure LpA)	94 dB(A) (69 dB(A) @ 7m)
* Guaranteed acoustic power LwA (pressure LpA)	93 dB(A) (68 dB(A) @ 7m)
Performance class	G1

^{*} Acoustic power in accordance with Directive 2000/14/EC



AUTOMATIC CONTROL PANEL

- Controller InteliNano Plus
- Engine protection circuit breakers :1x30A 1x16A
- Emergency stop buttom
- Siren
- Emergency stop buttom
- TCM 35 remote control plug
- PAC (ATS) plug 16 poles (Automatic control panel only)
- Battery charger (Automatic control panel only)
- Fuses
- · Circuit breaker
- ELCB-GFI (Ground Fault Interruptor)
- Circuit breaker for 230V 16A sockets
- Earth terminal (PE)



SOCKET COMBINATIONS AVAILABLE

	VERSION	
	400V/230V	400V/230V with SCHUKO
1x 400V 32A 3P+N+T CEE IP67	• -	•
1x 230V 16A 2P+T CEE IP67	•	
1x 230V 16A 2P+T Schuko	•	
2x 230V 16A 2P+T Schuko		•



Generator Protections	Short circuit Over-Udervoltage Over-Uderfrequency Phase sequence
Engine Protections	Overspeed High water temperature warning Low oil pressure warning Low fuel level warning Under battery voltage Battery charge alternator failure Start failure Stop failure Emergency stop
AMF functins (Automatic control panel only)	Measure mains voltage: L1-L2/L2-L3/L3-L1-N-L1/N-L2/N-L3 Measure mains frequency Three phase detection Over-Under mains voltage Over-Under mains frequency Phase sequence
Features	 Event log and alarms (10 events) Operator interface with icons, no text Remote Start and Stop Pre-heating Fully programmable from the panel or from PC Direct connection to engines with ECU via Can bus J1939 Manual operation (MRS) with remote start IP65 protection Operation temperature: -20°C / +70°C
Communication	Setup USB port CAN BUS interface (J1939 only)





GE SX-18000 KDT

WEIGHT - DIMENSIONS AND ACCESSORIES



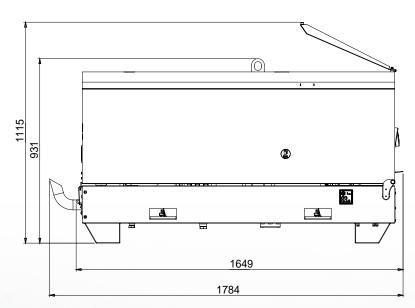
DRY WEIGHT MACHINE:

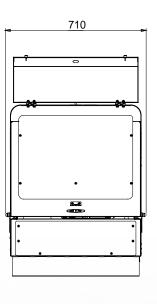
• 370 Kg

Generating set pictured may include optional accessories.



DIMENSIONS DRAW (mm)





OPTIONS ON REQUEST

- Load transfer switch (ATS) PAC 28 (40A) (Only with automatic control panel)
- Load transfer switch (ATS) PAC I 42 809ATS (60A)
- Remote control TCM35
- Site tow CTL255
- Road trailer CTV4
- Earthing



- · Version with automatic panel
- SCHUKO version

FAI

FACTORY INSTALLATION OPTIONS

- · Gauges water temperature and oil pressure
- Engine heater
- Main battery switch
- Isometer
- · Radio control

GENERAL INFORMATION

COMPLIANCE GENERATING SETS WITH EC DIRECTIVES AND STANDARDS

2006/42 / EC (Machines Directive)

2014/35 / EU (Low Voltage Directive)

2014/30 / EU (EMC Directive)

2000/14 / EC (Directive Acoustic Emission for machines for use outdoors)

ISO 8528 (Reciprocating internal combustion engine driven alternating current generating sets)



ISO 9001:2015 - Cert. 0192

WARRANTY

All devices are covered by the manufacturer's warranty.

The company reserves the right to change this specification without notice. For further information please contact the sales department. © MOSA - Viale Europa, 59 - 20090 Cusago (Milano) - Italy -phone +39-0290352.1 - fax + 39-0290390466 E-mail: info@mosa.it Web site: www.mosa.it

